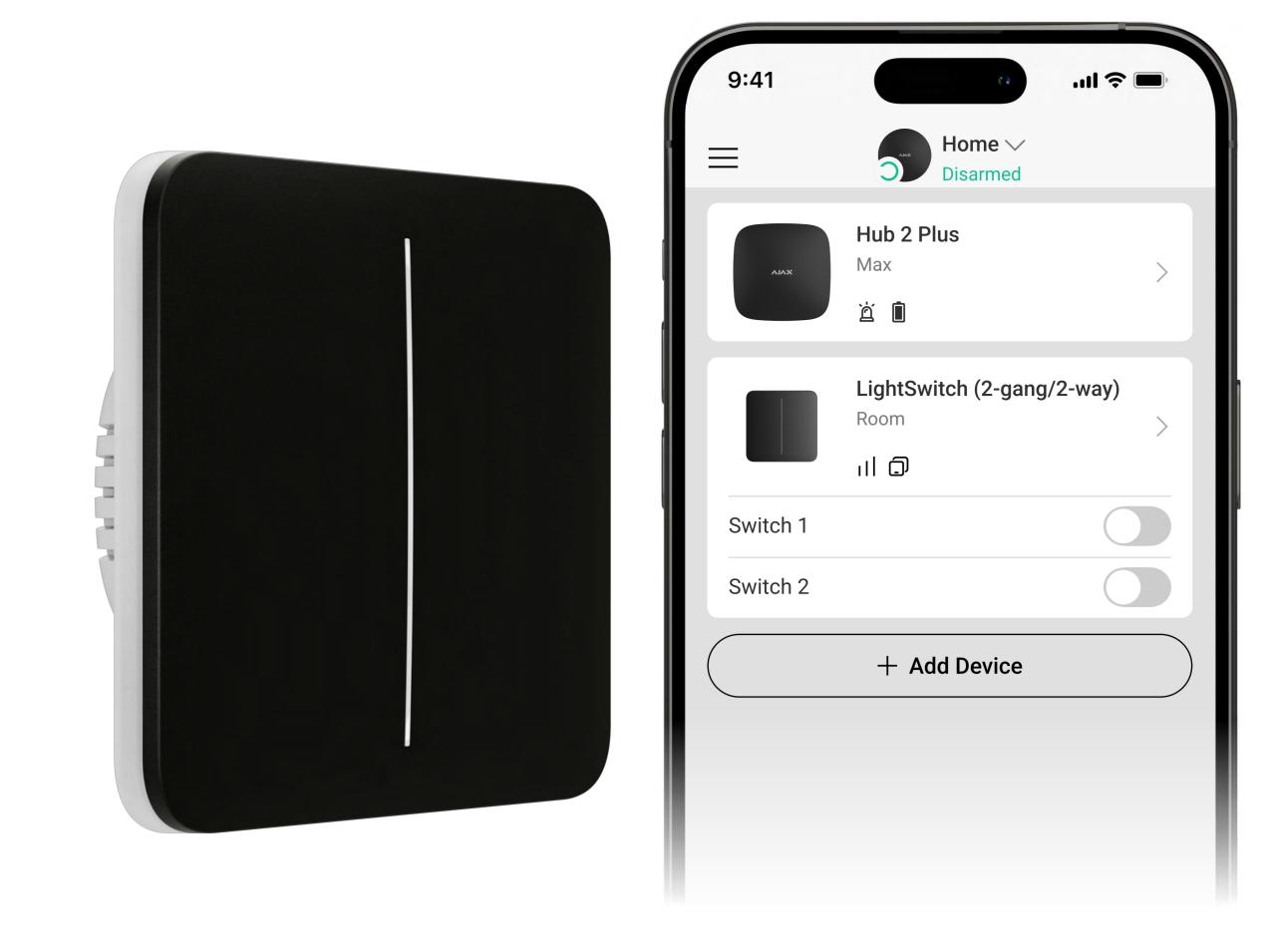


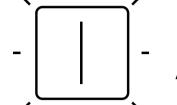
Baseline product line

LightSwitch (2-gang/2-way)

Jeweller

Wireless smart touch two-gang two-way light switch





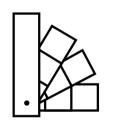
Alternative to any switch

- Large touch-sensitive panel for contactless operation
- Non-dazzling LED backlight
- Suitable for both horizontal and vertical installations
- Series includes 1-gang, 2-gang, 2-way and crossover switches



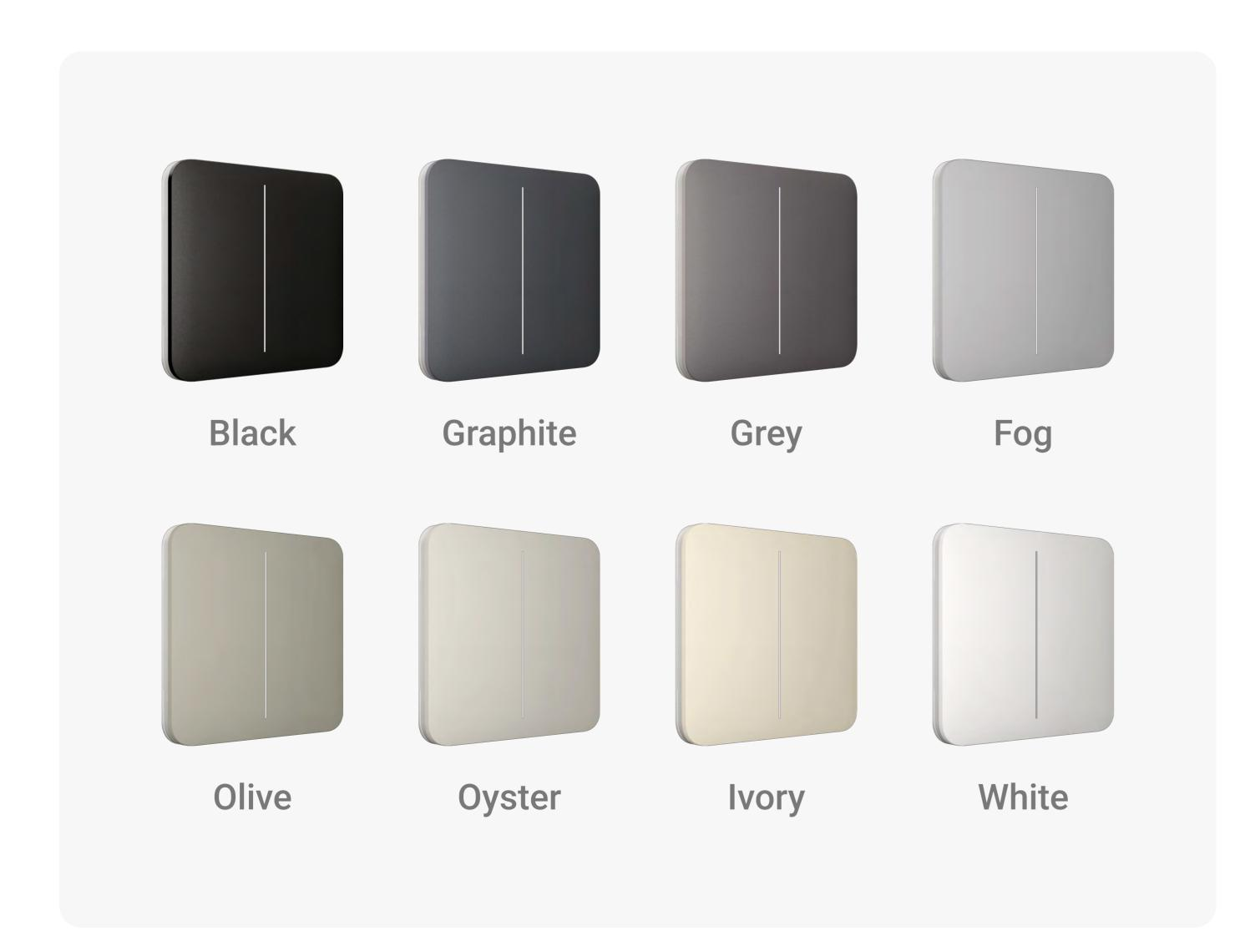
Jeweller communication technology

- Up to 1,100 m of radio communication with a hub in an open space
- Encryption for secure data transmission
- Regular polling to display current device statuses



Fits any interior

The touch-sensitive switch panels are available in 8 different colours, making them suitable for installation in various locations, including homes, offices, and workplaces.





New comfort level

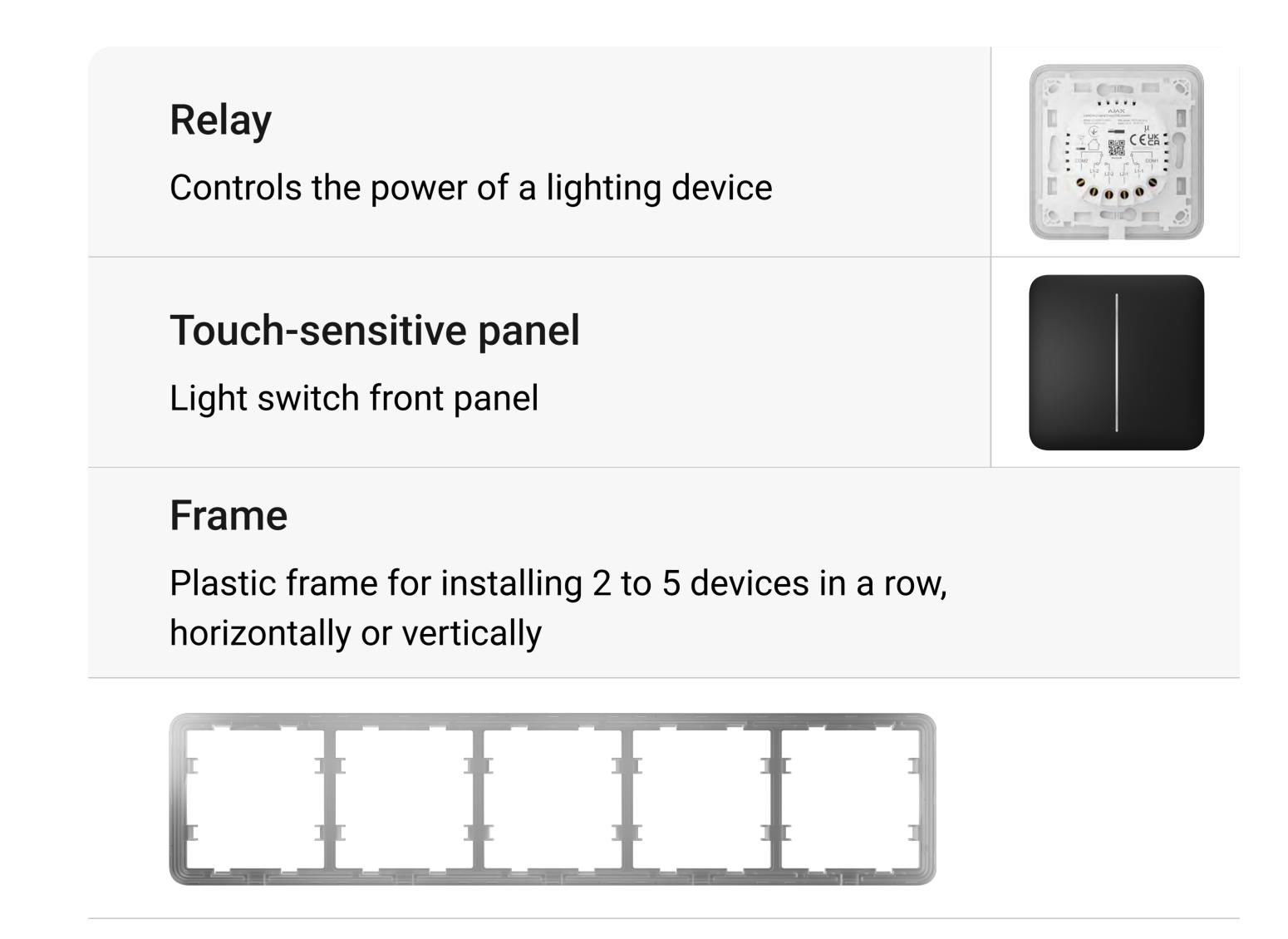
- Remote control and configuration in Ajax apps
- Timer-based turning off
- Automation scenarios
- Current and temperature protection
- Operates without an internet connection

Quick installation and setup


- No neutral wire required
- Can be installed without changing the wiring
- Complies with the standard European form factor (55)
- Pairing with the system by QR code scanning in the Ajax app

LightSwitch components

LightSwitch is a prefab device, with each component available for separate purchase. Components are easily installed by attaching to each other.

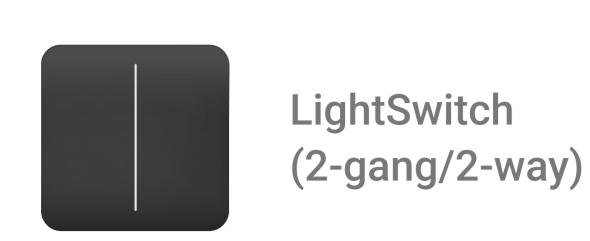


When installing a single switch device, the front touch-sensitive panel and the frame come as one component. If you plan to install multiple devices in a row, you will need to purchase a frame along with the required touch-sensitive panels.



Configurations variability

LightSwitch can be installed either separately or within a frame as part of a set that includes other LightSwitch light switches and Ajax outlets. These devices share the same frame design and colours.





Frame with 2 LightSwitch



Frame with 2 Outlet and 2 LightSwitch



Switches and outlets configurator

Assemble a custom set of Ajax switches and outlets

ajax.systems/tools/switches-and-outlets-configurator/

Compatibility

Hubs

Hub Plus Jeweller Hub 2 (2G) Jeweller Hub 2 (4G) Jeweller Hub 2 Plus Jeweller Hub Hybrid (2G) Hub Hybrid (4G)

Range extenders

ReX Jeweller ReX 2 Jeweller

Communication with hub

Jeweller communication technology

Communication range

up to 1,100 m In an open space

Frequency bands

866.0-866.5 MHz 868.0-868.6 MHz 868.7-869.2 MHz 905.0-926.5 MHz 915.85-926.5 MHz 921.0-922.0 MHz

Depends on the sales region

Maximum effective radiated power (ERP) up to 20 mW

Features

Scenarios

- by alarm
- by security mode change
- by temperature
- by humidity/CO₂ concentration¹
- by schedule
- by activating another LightSwitch/Button

Power of switched device from 5 to 600 W

Contactless touch-sensitive panel

Night backlight

1 – Scenarios by humidity and CO₂ concentrations are available when LifeQuality Jeweller is added to the system.

Power supply

Power supply voltage 230 V~, 50/60 Hz

Maximum power 300 W per segment

Current protection more than 2.6 A

Temperature protection more than +60 °C

Installation

Operating temperature range from -10 °C to +40 °C

Operating humidity

up to 75% with no condensation

Protection class

IP20

Form factor of the switch European type (55)

Single switch components

Single LightSwitch consists of two components: a relay and a touchsensitive panel.

Relays

LightCore (2-gang/2-way) [55] Jeweller LightCore (2-gang/2-way) vertical [55] Jeweller

Touch-sensitive panel SoloButton (2-gang)

Combined switch components

Combined switch consists of 2, 3, 4, or 5 switches installed in one frame.

Relays

LightCore (2-gang/2-way) [55] Jeweller LightCore (2-gang/2-way) vertical [55] Jeweller

Touch-sensitive panels

CenterButton (2-gang) CenterButton (2-gang) vertical SideButton (2-gang) SideButton (2-gang) vertical

Frames

Frame (2 seats) Frame (2 seats) vertical

Frame (3 seats)

Frame (3 seats) vertical

Frame (4 seats) Frame (4 seats) vertical

Frame (5 seats) Frame (5 seats) vertical

Superior, Fibra, and Baseline product lines are mutually compatible. This opens up numerous possibilities for building systems of any configuration.



For detailed information, scan the QR code or follow the link:

ajax.systems/support/devices/lightswitch-2-gang-2-way-jeweller/



support@ajax.systems



@AjaxSystemsSupport_Bot



ajax.systems